PRESCHOOL PRINTS

OFFICIAL NEWSLETTER OF ST. GABRIEL CATHOLIC PRESCHOOL
DECEMBER 2020

2250 E Maule Ave. Las Vegas, NV 89119 | (702) 361-5531 | Preschool@sgcslv.com

THANKFUL

God never gives someone a gift they are not capable of receiving. If He gives us the gift of Christmas, it is because we all have the ability to understand and receive it.

- Pope Francis

This year has been quite challenging to say the least. Christmas may look a little different this year in everyone's household. Maybe fewer family members around the table, maybe fewer present under the tree.

However through all the challenges one thing Christmas means to me is love. It says in Corinthians: Love bears all things, believes all things, hopes all things, endures all things. Love never ends.

Ever watch the Grinch? In it he finds that Christmas comes no matter what. It comes without presents, without big dinners, without decorations.

God loves us so much He gave us the gift of life through Jesus. What could be better or more valuable? Love is all that is real, all that is true.



BABY SHOWER FOR BABY JESUS

We will be collecting new and gently used baby items to be donated to a local charity. Items such as diapers, bottles, baby blankets, strollers, car seats, etc.



Unless we make Christmas an occasion to share our blessings, all the snow in Alaska won't make it



REFERRAL PROGRAM

We are still running our Referral incentive. You can get a month free tuition by referring a family to our Preschool. For details pick up a flyer in the preschool lobby.





Upcoming Events

December



1st - 18th Baby Shower for Baby Jesus

18th Preschool Christmas Party 3pm-5pm

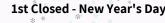
24th - 25th - Closed - Christmas Eve & **Christmas Day**



31st - 1st - Closed - New Year's Eve & **New Year's Dav**

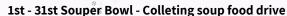


January





18th Closed - Martine Luther King Day






Chex Mix



This recipe is a fun tradtional recipe during the holiday Season, and kid friendly so they can participate in making it. Any leftovers make a great addition to their lunch box. There are so many versions and variations of this recipe we suggests looking them up online at chex.com

Instructions:

- 1.5 C Corn Chex Cereal
- 1.5 C Rice Chex Cereal
- 1.5 C Wheat Chex Cereal
- 1/2 C Mixed Nuts (*Nut Allergy Alert*)
- 1/2 C Pretzels, bite size
- 1/2 C Garlic Bagel Chips, bite size
- 3 T Butter or Margarine
- 1 T Worcestershire Sauce
- 3/4 t Seasoned Salt
- 1/4 t Garlic Powder
- 1/4 t Onion Powder



Ingredients:

- In large microwavable bowl, microwave butter uncovered on High about 30 seconds or until melted. Stir in seasonings. Gradually stir in remaining ingredients until evenly coated.
- Microwave uncovered on High 4 to 5 minutes, thoroughly stirring every 2 minutes. Spread on paper towels to cool, about 5 minutes. Store in airtight container.
- Enjoy!